



# EASY LIVIG

#### More time for living? Easy.

Chef has a range of easy to use appliances that do the hard work for you – freeing you up to do the things you really enjoy. There are no unnecessary functions, just modern design, and features that matter. Simple. Making life easier is our passion, something we have been doing for over 70 years.

#### **EASY**

BUILT-IN OVENS	06
COOKTOPS	10
RANGEHOODS	14
FREESTANDING COOKERS	16
LIKE TO KNOW MORE?	24

# EVERYDAY SMART APPLIANCES? EASY.

At Chef, we make cooking appliances designed to free up the time you spend in the kitchen.

#### **Easy choices**

They come with all the useful features you need, are efficient without being fussy, and add style.

#### Easy use

The appliances in the Chef range are simple to use, easy to maintain and above all, will help make time spent in the kitchen more enjoyable.



# 4 EASY TIPS FOR CHOOSING YOUR OVEN.

These 4 easy tips should help you find the oven that suits your kitchen, your food and the way you like to cook.

The Chef 80L\* built-in ovens are Chef's latest ovens also have large enough to meet all your cooking needs, whether it's the Sunday roast, a large lasagne or baking for friends and family.

an innovative air-cooled door to reduce the surface temperature of the glass.

The range of Chef cooking appliances have all the features you need in a design that you'll love.

WHAT SIZE DO **YOU NEED?** 



Just measure the space you've got available in your kitchen to see whether a Single, Separate grill or duo oven is the best fit

The main difference between sizes is their height (Single = 600mm tall; Separate grill and duo = 893mm) and capacity – their depths and widths are pretty much the same.

WHERE WILL THE **OVEN GO?** 



You've got 2 basic choices for the position of your 600mm oven: built-in to a cabinet above waist height or built-under a worktop below waist height.

**CLEANING?** 



If cleaning isn't your thing, choose an easy cleaning pyrolytic oven.

Selected top range models use a high temperature pyrolytic system which turns dirt into ash that you simply wipe away – apart from the cloth for wiping away the ash, no cleaning products are needed.

**HOW DO YOU COOK YOUR** FOOD?



If you do a lot of grilling, choose an oven with a separate grill to get more space and flexibility.

If you're into baking or want speedy oven cooking, fan ovens not only cook more evenly, but heat up quicker.

Like grilling, roasting and baking? No problem. Choose a multifunction oven and you can cook whichever way you want.

#### BUILT-IN OVENS

† Refer to Product information details on page 24.





	CVE612WA/SA	CVE614WA/SA
oven fuel	electric	electric
oven type	60cm single oven	60cm single oven
finish	white/stainless steel	white/stainless steel
gross capacity (L)	80	80
usable capacity (L)	70	70
MAIN OVEN/S		
туре	multi function 3	multi function 5
grill	electric in oven	electric in oven
timer	120 minute	programmable
lights	1	1
pyrolytic cleaning		
GENERAL FEATURES		
door glass layers	2	2
easy clean formed shelf supports	✓	✓
ACCESSORIES		
number of shelves	2	2
grill/oven pan	✓	✓
grill insert	wire	wire
telescopic slide		
pizza stone		
DIMENSIONS†		
product (h x w x d) mm	597 x 596 x 572	597 x 596 x 572
cut-out flush (h x w x d) mm	600 x 600 x 581	600 x 600 x 581









CVEP604SA	CVEP614SA	CVE662WA/SA	CVE624SA
electric	electric	electric	electric
60cm single oven	60cm single oven	60cm separate grill wall oven	60cm duo wall oven with Pizza mode
stainless steel	stainless steel	white/stainless steel	stainless steel
80	80	80	80/46
72	70	70	72/38
multi function 7	multi function 7	fan forced	fan forced/conventiona
electric in oven	electric in oven	electric in oven	electric in oven
programmable	programmable	120 minute timer	programmable
1	1	1	1/1
✓	<b>√</b>		
4	4	2/2	3/3
	✓	✓	
2	2	2	2/1
✓	<b>✓</b>	✓	<b>✓</b>
wire	wire	wire	wire
1			
			✓
597 x 596 x 572	597 x 596 x 572	888 × 596 × 572	888 x 596 x 572
600 x 600 x 581	600 x 600 x 581	893 x 600 x 581	893 x 600 x 581

# COOKTOPS MADE EASY.

If you want straightforward solutions, choose from the range of Chef gas, ceramic or electric hobs.

All surfaces are easy to clean and can be installed into a bench top above the oven or almost anywhere in the kitchen. Now with a better fit, feel and finish than ever before, Chef built-in cooktops are your key to great food.



# **EASILY INSTALLED GAS COOKTOPS**

Models with battery ignition to the hob means that no electrical connection is required making installation easy and fuss-free.



# PRECISE HIGH SPEED COOKING

The induction cooktop provides modern, precise and high speed cooking.

Induction works by coils under the surface of the cooktop creating an electro magnetic field, which conducts energy into the cookware. The cookware then becomes the generator of heat and the cooktop surface remains relatively cool. This makes for an easy to control energy efficient yet stylish solution.



#### SIDE CONTROLS

Stepped controls on the side of the cooktop make it easy to determine the heat needed for great cooking results.

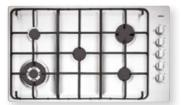
#### **EASY CLEAN CERAMIC**

Not only does it look great, the durable glass surface on Chef ceramic cooktops are easy to clean, ensuring your kitchen is always looking its best.

#### **EASY TO USE**

Moving pots and pans around on the Chef cooktops is made easy with the flat trivets on gas models.

#### GAS COOKTOPS









#### CHG956WA/SA CHG646WA/SA CHG606SA CHG642WA/SA nominal width (mm) 600 600 600 white enamel/ white enamel/ white enamel/ finish stainless steel stainless steel stainless steel stainless steel 4 burners triple-ring wok triple-ring wok triple-ring wok left front rapid (12.1MJ/h) (14.2MJ/h)(14.2MJ/h)(14.2MJ/h)left rear simmer (5.1MJ/h) semi-rapid (9.0MJ/h) semi-rapid (9.0MJ/h) semi-rapid (9.0MJ/h) centre semi-rapid (9.0MJ/h) right front semi-rapid (9.0MJ/h) simmer (5.1MJ/h) simmer (5.1MJ/h) simmer (5.1MJ/h) right rear rapid (12.1MJ/h) semi-rapid (9.0MJ/h) rapid (12.1MJ/h) semi-rapid (9.0MJ/h) knob knob knob knob controls trivets matt enamel matt enamel matt enamel enamel electronic electronic ignition type electronic battery **DIMENSIONS**† product ( $w \times d \times h$ ) mm 860 x 510 x 55 600 x 535 x 58 600 x 535 x 58 600 x 535 x 58 830 x 470 570 x 490 570 x 490 570 x 490 cut-out (w x d) mm

<sup>†</sup> Refer to Product information details on page 24.

# **ELECTRIC COOKTOPS**







	CHI643BA	CHI743BA	CHC644BA
type	induction	induction	ceramic
nominal width (mm)	600	700	600
finish	trimless black	trimless black	trimless black ceramic glass
elements	4 zone	4 zone	4 x ribbon
left front	2300W/3200W	2300W/3200W	1800W
left rear	1400W/2500W	1400W/2500W	1200W
right front	1400W/2500W	1400W/2500W	1200W
right rear	1800W/2500W	1800W/2500W	1800W
controls	electronic touch	electronic touch	knob
hot surface indicator	✓	✓	✓
DIMENSIONS†			
product (w x d x h) mm	590 x 520 x 46	700 x 520 x 46	610 x 515 x 46
cut-out (w x d) mm	560 x 490	560 x 490	560 x 490

<sup>†</sup> Refer to Product information details on page 24.









СНС744ВА	CHC944BA	CHS642WA/SA	CHS942WA
ceramic	ceramic	solid element	solid element
700	900	600	900
trimless black ceramic glass	trimless black ceramic glass	white enamel/stainless steel	white enamel
4 x ribbon	4 x ribbon	4 x solid	4 x solid
1800W	1800W	1500W	1500W
1200W	2300W	2000W	1500W
1200W	1800W	1500W	1500W
1800W	1200W	1500W	2000W
knob	knob	knob	knob
<b>✓</b>	✓		
700 x 515 x 46	930 x 520 x 46	600 x 535 x 59	870 x 406 x 117
560 x 490	880 x 490	570 x 490	825 x 362

# RANGEHOODS MADE EASY.

Even the best recipes can produce unwanted odours and greasy steam during cooking.

Our rangehoods will help keep your kitchen fresher and cleaner and we offer three different styles; canopy, slide out or fixed.

You can choose what looks and functions best in your kitchen.



## **EASY TO MAINTAIN**

Filters are easy to remove and can be washed in the dishwasher<sup>^</sup>.



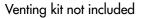
# ODOUR FREE CARBON FILTERS

Carbon filters give the extra odour filtration required when ducted installation is not an option for your kitchen. (Additional extra)



# INSTALLATION FLEXIBILITY

Slide out rangehoods are designed to blend into your kitchen cabinetry. For a truly seamless look you can replace the front fascia\* with a custom made one that matches your cupboards.



Venting or recirculating kits are required for installation.
Ask instore for more information.

^ 900mm slide out filter will not fit into a standard dishwasher.



CC010CC

	CG950CGS	CG920FGS	CS910CS	CS902S
type	canopy	canopy	сапору	canopy
nominal width (mm)†	900	900	900	900
finish	glass & stainless steel	glass & stainless steel	stainless steel	stainless steel
number of fans/speeds	2/3	2/3	2/3	2/3
max. airflow	750m³/h	750m³/h	750m³/h	550m³/h
noise level high/low dB(A)	71/61	71/61	71/61	55/48
no. of filters	1	1	1	2
controls	push button	push button	push button	slide
lighting	2 x 40W halogen	2 x 40W halogen	2 x 40W halogen	2 x 40W incandescent
top or rear duct hole	top	top	top	top
DIMENSIONS†				
body (w x d x h) mm	900 x 500 x 1140	900 x 500 x 1140	900 x 500 x 1140	900 x 500 x 1240

CCOOOFCC



CCOEOCCC







CCOOOC

	CS602S	RFD602W/S	RFD902W/S	REHR6W/S
type	сапору	fixed	fixed	slideout
nominal width (mm)†	600	600	900	600
finish	stainless steel	white/stainless steel	white/stainless steel	white/stainless steel
number of fans/speeds	2/3	1/3	1/3	1/2
max. airflow	550m³/h	200m³/h	200m³/h	210m³/h
noise level high/low dB(A)	55/48	59/55	59/55	62/55
no. of filters	2	2	3	1
controls	slide	slide	slide	auto activated push-pull
lighting	2 x 40W incandescent	2 x 40W incandescent	2 x 40W incandescent	1 x 28W halogen
top or rear duct hole	top	top and rear	top and rear	top
DIMENSIONS†				
body (w x d x h) mm	900 x 500 x 1240	600 x 500 x 160	900 x 500 x 160	600 x 300 x 175

 $<sup>\</sup>dagger$  Refer to Product information details on page 24.

<sup>\*</sup> supplied by your kitchen installer or cabinet maker.

# FREESTANDING COOKERS MADE EASY.

When it comes to modern styling, supreme durability and safety features, Chef's range of freestanding cookers is the perfect choice for your kitchen. With a class-leading 80L gross oven capacity, you'll enjoy cooking for any occasion. Plus, our innovative anti-tilt technology provides the ultimate cooker

stability, while seamless easy-clean features save you precious time.

Proudly Australian designed to complement any kitchen, Chef freestanding cookers are available in electric or gas with everything you need to make cooking a breeze.



### CLASS-LEADING CAPACITY

With a 80L gross oven capacity, Chef freestanding cookers have one of the largest cavities in their class. And that means you can entertain guests and cook big family meals with absolute ease.



# COOL GLASS DOOR

Designed with a cooler surface temperature, the oven door provides peace of mind with a special thermal coating for added safety.

(Grill in oven models only.)



#### HANDY SEPARATE GRILL

Now you can grill and bake at the same time while keeping different cooking flavours and smells apart.



# **EASY-CLEAN CONVENIENCE**

Save time and elbow grease with specially formed shelf supports and acid-resistant enamel. Plus, the removable glass door system allows for quick and easy cleaning and no trapped grease. With a Chef freestanding cooker, a simple wipe clean is all you need.



#### MODERN STAINLESS STEEL

Enhance the look of your kitchen with a Chef freestanding cooker. Now available in a stylish stainless steel finish, you can enjoy a sleek built-in oven aesthetic with full glass doors and a grill in the oven.



#### COOKTOP OPTIONS

Choose from our practical range of electric cooktops with standout features like easy-clean solid or sleek, flat ceramic hobs. Selected gas models also include a wok burner, which is perfect for stir-fry lovers.

#### FREESTANDING COOKERS GAS





540mm wide	
aas freestandin	c

gas freestanding	CFG503WA	CFG504WA
width (mm)	540	540
available finishes	white	white
oven type	gas	gas
grill type	separate gas grill	electric grill in oven
closed door grilling	1 0 0	
НОВ		
type	gas	gas
number of burners	4	4
left front	12.1 MJ/h	12.1 MJ/h
left rear	9.0 MJ/h	9.0 MJ/h
right front	5.1 MJ/h	5.1 MJ/h
right rear	9.0 MJ/h	9.0 MJ/h
hob Ignition	manual	electronic
trivets	enamel	enamel
MAIN OVEN		
type	conventional	conventional
capacity		
- gross (litres)	80	80
- usable (litres)	77	72
timer		60 min
oven light		✓
oven/grill ignition	piezo	electronic
shelf support	formed runners	formed runners
ACCESSORIES		
number of shelves	2	2
grill dish	✓	✓
grill insert	✓	✓
DIMENSIONS†		
overall (h x w x d) mm	910 x 540 x 635	910 x 540 x 635
overall height including splashback (mm)	1045	1045
CONNECTION		
type		10A plug
maximum gas rating (kW)	58.1	47
+ D ( + D   + 1   ( + + + + + + + + + + + + + + + + + +		

† Refer to Product Information details on page 24. Height is to hob, depth does not include handles or knobs.









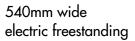
CFG504SA	CFG515WA	CFG517WA	CFG517SA
540	540	540	540
stainless steel	white	white	stainless steel
gas	gas	gas	gas
electric grill in oven	separate gas grill	separate gas grill	separate gas grill
✓			
gas	gas	gas	gas
4	4 (including wok)	4 (including wok)	4 (including wok)
12.1 MJ/h	14.2 MJ/h (wok)	14.2 MJ/h (wok)	14.2 MJ/h (wok)
9.0 MJ/h	9.0 MJ/h	9.0 MJ/h	9.0 MJ/h
5.1 MJ/h	5.1 MJ/h	5.1 MJ/h	5.1 MJ/h
9.0 MJ/h	9.0 MJ/h	9.0 MJ/h	9.0 MJ/h
electronic	electronic	electronic	electronic
enamel	enamel	enamel	enamel
conventional	conventional	fan	fan
·			
80	80	80	80
72	77	72	72
60 min		60 min	60 min
	✓	✓	✓
electronic	electronic	electronic	electronic
formed runners	formed runners	formed runners	formed runners
2	2	2	2
	✓	✓	✓
✓	✓	✓	✓
910 x 540 x 635	910 x 540 x 635	910 x 540 x 635	910 x 540 x 635
1045	1045	1045	1045
10A plug	10A plug	10A plug	10A plug
47	60.2	60.2	60.2

#### FREESTANDING COOKERS ELECTRIC









electric freestanding	CFE532WA	CFE535WA	CFE536WA
width (mm)	540	540	540
available finishes	white	white	white
oven type	electric	electric	electric
grill type	electric grill in oven	separate electric grill	electric grill in over
closed door grilling	✓		✓
НОВ			
type	solid	solid	solid
number of zones	4	4	4
left front	1000W	1500W	1000W
left rear	2000W	2000W	2000W
right front	1500W	1500W	1500W
right rear	1000W	1000W	1000W
MAIN OVEN			
type	conventional	conventional	fan forced
capacity			
- gross (litres)	80	80	80
- usable (litres)	73	79	68
timer		60 min	60 min
oven light		✓	✓
shelf support	formed runners	formed runners	formed runners
ACCESSORIES			
number of shelves	2	2	2
grill dish	✓	✓	✓
grill insert	✓	✓	✓
DIMENSIONS†			
overall (h x w x d) mm	910 x 540 x 635	910 x 540 x 635	910 x 540 x 635
overall height including splashback (mm)	1045	1045	1045
CONNECTION			
type	hardwire	hardwire	hardwire
maximum power rating (kW)	7.7	9.5	7.7











CFE536SA	CFE537WA	CFE547WA	CFE547SA
540	540	540	540
stainless steel	white	white	stainless steel
electric	electric	electric	electric
electric grill in oven	separate electric grill	separate electric grill	separate electric gri
✓			
solid	solid	ceramic	ceramic
4	4	4	4
1000W	1500W	1200W	1200W
2000W	2000W	2000W	2000W
1500W	1500W	1200W	1200W
1000W	1000W	1200W	1200W
fan forced	fan forced	fan forced	fan forced
80	80	80	80
68	74	74	74
60 min	60 min	60 min	60 min
✓	<b>✓</b>	✓	
formed runners	formed runners	formed runners	formed runners
2	2	2	2
✓	✓	✓	✓
✓	✓	✓	✓
910 x 540 x 635	910 x 540 x 635	910 x 540 x 635	910 × 540 × 635
1045	1045	1045	1045
hardwire	hardwire	hardwire	hardwire
7.7	10	9.6	9.6



# WE'RE ALL ABOUT MAKING LIFE



# LIKE TO KNOW MORE? EASY.

If you'd like further information about Chef cooking appliances or need detailed dimension and installation information, simply drop into your retailer, visit our website or phone or email our Customer Care team.

phone 1300 363 640 fax 1800 350 067

email customercare@electrolux.com.au

web chefappliances.com.au

#### **TOP SERVICE**

Top Service encompasses the after sales service provided by The Electrolux Group to consumers including delivery, home service and spare parts.

#### Warranty

Electrolux Home Products Pty Ltd (Electrolux) warrants that for normal domestic application, the Chef Ovens, Freestanding Cookers, Cooktops and Rangehoods featured in this brochure are free from defects in materials and workmanship for a period of 2 years from the date of first purchase in Australia or New Zealand, subject to the conditions set out in the warranty card accompanying the product when purchased. These products are not suitable for applications where health and industry requirements and regulations apply. This warranty is in addition to other rights and warranties you may have under the Australian Consumer Law (ACL) and Electrolux will at all times comply with its obligations at law including the ACL.

#### † Product information

The descriptors and illustrations in this publication apply to the specific products and models described as at the date of issue. Under our policy of continuous product development, product specifications may change without notice. Prospective purchasers should therefore check with their retailer to ensure this publication correctly describes the products that are being offered for sale. All information supplied is to be used for general reference purposes only and is provided on the understanding that Electrolux will not be liable for any loss, liability or damage of whatever kind arising as a result of reliance on such information. Colours of products illustrated are as close as printing limitations allow and may vary slightly.

